

Ported ModuFlo Intermediate Base Plate Component Assembly

313830D

ΕN



Important Safety Instructions

Read all warnings and instructions in this manual. Save these instructions.

Part Nos.:

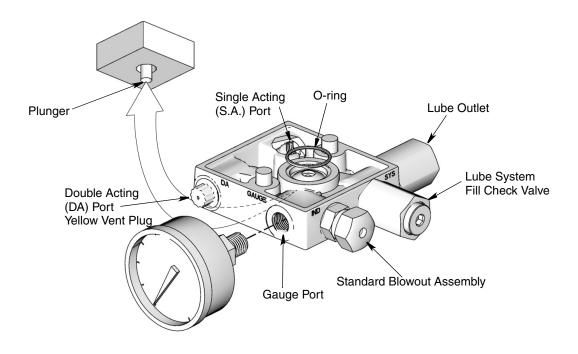
563323, 563330 - Wall Mount (NPT)

563324, 563331, 563333- Reservoir to Pump (NPT)

563355 - Reservoir to Pump (SAE)

563357 - Reservoir to Pump (BSPP)

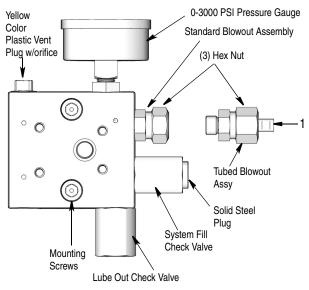
Port Name	Function
DA (Double Acting)	Single Acting Model Pumps: Port is fitted with plastic vent orifice plug so air can be exhausted on piston return stroke. Double Acting Model Pumps: Port has air or hydraulic supply connected to it. Fluid directed to this port causes the pump to retract to the loading position.
Gauge	Port for attaching a pressure gauge to indicate pump output pressure. This port is common to the LUBE OUT port.
IND	Port for attaching a blowout or pressure indicating assembly. This allows lubrication lines to be filled by an outside source of lubricant so that the pump does not cycle excessively when filling the system.
SYS FILL	Port for attaching an inlet check valve. This allows the lubrication lines to be filled by an outside source of lubricant so that the pump does not cycle excessively when filling the system.
LUBE OUT	Port the system being lubricated is connected to. An outlet check valve is installed here.
SA (Single Acting)	Port has a pneumatic or hydraulic supply source connected to it. Fluid directed to this port causes pump to dispense.

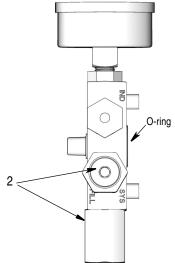


2 313830D

Parts

Ref	Description	Model
	1/4 inch hole	563323 563324 563355
1	1/8 inch - 27 NPTF	563330 563331 563333
	1/8 inch - 28 BSPP	563357
2	1/4 inch - 18 NPT	563323 563324 563330 563331 563333
	9/16 inch - 18 SAE	563355
	1/4 inch - 19 BSPP (ISO 1179-0 ports)	563357





	1	
bar)*	Color Code	Part No.
(62.0)	Black	557431
(81.0)	Green	557432
(99.9)	Yellow	557433
(120.7)	Red	557434
(141.4)	Orange	557435
(162.0)	Aluminum	557436
(182.6)	Pink	557437
(203.0)	Blue	557438
(220.1)	Purple	557439
	(62.0) (81.0) (99.9) (120.7) (141.4) (162.0) (182.6) (203.0)	(62.0) Black (81.0) Green (99.9) Yellow (120.7) Red (141.4) Orange (162.0) Aluminum (182.6) Pink (203.0) Blue

Manifold Port Sizes				
Model Number	Manifold Port			
563323				
563324				
563330	1/4 inch - 18 NPT			
563331				
563333				
563355	9/16 inch - 18 SAE			
563357	1/4 inch - 19 BSPP			

Instructions

NPT Models

- Tighten connections securely.
- Use PTFE tape or pipe sealant.

BSPP and SAE Models

- Tighten all connections securely.
- Do NOT use pipe sealant or PTFE tape.

All Models

 Spare yellow discs (1450 psi., [100 bar, 10 MPa]) supplied in bag. Tighten hex nut to 5 ft lbs (6.7 N·m) when replacing.

*Discs up to 2,350 PSI (162.0 bar) have a tolerance of ± 500 psi (34.5 bar). Discs greater than 2350 PSI (162.0 bar) have a tolerance of $\pm 20\%$.

313830D 3

Graco Information

For the latest information about Graco products, visit www.graco.com.

TO PLACE AN ORDER, contact your Graco distributor or call to identify the nearest distributor.

Phone: 612-623-6928 or Toll Free: 1-800-533-9655, Fax: 612-378-3590

All written and visual data contained in this document reflects the latest product information available at the time of publication.

Graco reserves the right to make changes at any time without notice.

For patent information, see www.graco.com/patents.

Original instructions. This manual contains English. MM 313830

Graco Headquarters: Minneapolis International Offices: Belgium, China, Japan, Korea

GRACO INC. AND SUBSIDIARIES • P.O. BOX 1441 • MINNEAPOLIS MN 55440-1441 • USA

Copyright 2009, Graco Inc. All Graco manufacturing locations are registered to ISO 9001.

www.graco.com Revised July 2012