

A15 Series Pilot Valve

The Humphrey **A15 Series Pilot Valve** is perfect for equipment or device makers requiring electrically controlled pneumatic signals. Available in Normally Closed or Normally Open configurations with lead wires or Mini-DIN electrical entry in 12VDC or 24VDC. These sub-base mount, direct-acting valves have a life expectancy up to 50 million cycles.

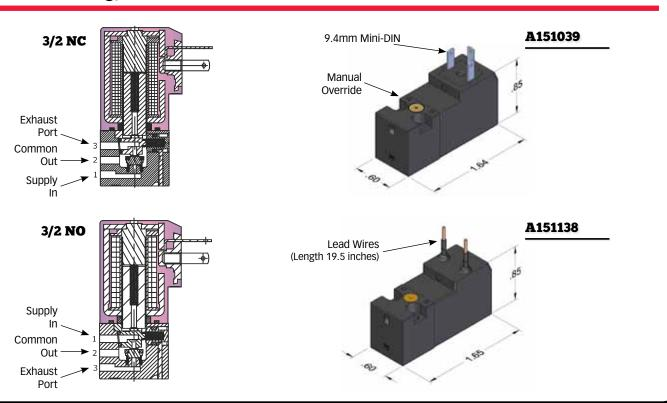
Valves feature fluorocarbon seals and an encapsulated coil affixed to a molded valve body made of PPS. Sub-base seal is retained within the valve body. Non-locking, recessed manual override is standard equipment.

A15 Valves have excellent flow of 0.05 Cv and low 2.5 watt power consumption in a compact 15mm wide valve body. Customized flow/power consumption requirements are possible. Inquire with factory for availability.

All valves are registered CE, and are RoHS and REACH compliant.



Section Drawing/ISOs with dimensions




A15 Specifications

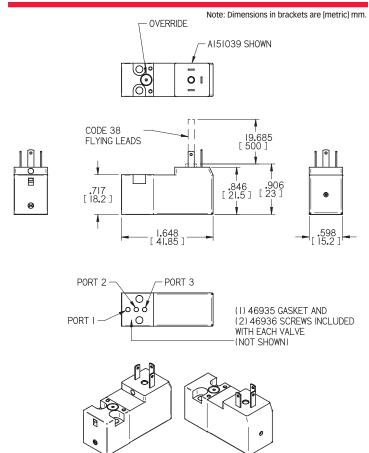
- 60 11	-1	
Type of Operation:	Direct Solenoid	
Function:	2- and 3-Way, NC or NO	
Media:	Air or inert gas	
Pressure Range:	0 ~ 100 PSIG	
Temperature Range:	14° to 122° F (-10° to 50°C)	
Flow – Cv:	0.05	
Response Time:	ON: 15 ms OFF: 15 ms	
Orifice:	1.0 mm	
Lubrication:	Not required	
Filtration:	DIN ISO 8573-1 CLASS 3-4-4	
Weight:	40 grams	
Materials:	Glass Filled Nylon, Copper, PPS, FKM, SST	
Max. Cycle Rate:	2000 cpm	
Voltage Tolerance:	+/- 10%	
Power:	2.5 watts	
Override:	Non-Locking	

DIN Receptacles, Accessory

MODEL	DESCRIPTION	NOTES
HS2	DIN	
HS2LED-12VDC	DIN w/12VDC LED	Receptacle for A15_39 models
HS2LED-24VDC	DIN w/24VDC LED	
46936 Valve to Manifold Mtg. Screw		1 piece



Basic Size/Ports Dimensional



Foot Print Dimensional

Note: Dimensions in brackets are [metric] mm.

