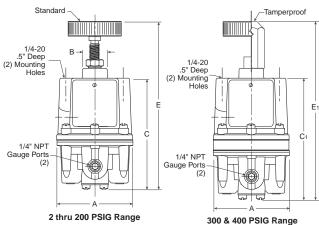
# P3RA102BP Relief Valve - High Precision





#### **Features**

- Control sensitivity of .125"
  (.32) water column allows
  use in precision applications. (2) Mounting
  Holes
- A separate Control Chamber and Aspirator Tube isolate the diaphragm from the main flow to eliminate hunting and buzzing.
- Unit construction lets you service the P3RA102BP without removing it from the line.
- Mounting Bracket is available.



P3RA102BP Regulator Dimensions						
<b>A</b> 3.00 (76.2)	<b>B</b> 0.97 (24.6)	<b>C</b> 4.19 (106.4)				
<b>C</b> 1 4.56 (115.9)	<b>E</b> 6.31 (160.3)	<b>E</b> 1 6.75 (171.4)				

Inches (mm)

The P3RA102BP is a high capacity relief valve that relieves excess pressure in a pneumatic system.

The P3RA102BP provides greater accuracy than standard relief valves over a narrow pressure range. The P3RA102BP is an excellent choice for a wide range of precision applications.

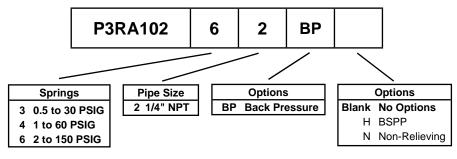
### **↑** WARNING

Product rupture can cause serious injury.

Do not connect regulator to bottled gas.

Do not exceed maximum primary pressure rating.

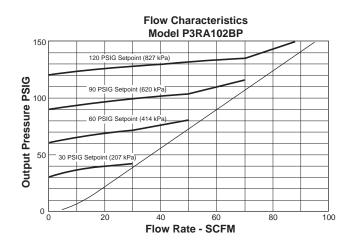
## **Ordering Information**

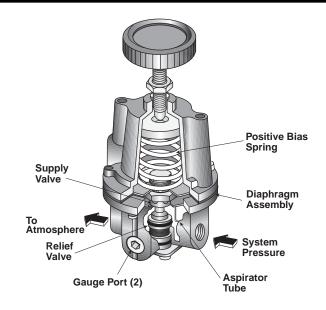


**Note:** Other Spring Ranges, Port Sizes, and Options Available. Please Consult Factory

**BOLD ITEMS ARE MOST POPULAR.** 







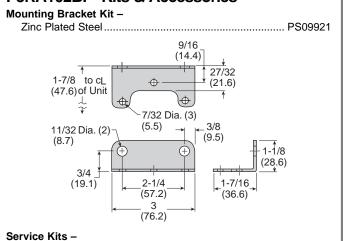
# **Operating Principles**

The P3RA102BP Regulator uses the force balance principle to open the Relief Valve and vent system pressure when the set point is exceeded.

Downstream pressure is transmitted through the Aspirator Tube to the bottom of the Diaphragm Assembly. When you adjust the range screw for a specific set point, the Positive Bias Spring compresses and exerts a force on the top of the Diaphragm Assembly. As long as the pressure acting on the bottom of the Diaphragm Assembly produces a force less than the spring force acting on the top of the Diaphragm Assembly, the Relief Valve remains closed. When system pressure increases, the force on the bottom of the Diaphragm Assembly increases until it reaches the set point. When system pressure increases beyond the set point, the assembly moves upward, lifting the Relief Valve from its seat and vents the downstream air.

If downstream pressure decreases below the set point, the assembly moves downward closing the Relief Valve.

### P3RA102BP Kits & Accessories



0 to 200 PSIG, Standard......PS12127-1

Tamper Resistant Kit......PS12165

_						
Si	ne	CII	.IC	atı	IOI	าร
9	$\sim$	<b>U</b> ::		M.		

Set Point Range	System Pressure (Maximum)			
2-200 PSIG	300 PSIG			
(0.15-14 bar)	(21.0 bar)			
(15-1400 kPa)	(2100 kPa)			
300-400 PSIG	500 PSIG			
(21-28 bar)	(35.0 bar)			
(2100-2800 kPa)	(3500 kPa)			
Flow Capacity (SCFM) – 40 (68 m³/HR) @ 100 PSIG, (7.0 bar), (700 kPa) System Pressure				
<b>Sensitivity</b>				
Ambient Temperature40°F to +200°F, (-40°C to +93°C)				
<b>Materials of Construction</b>				

Body and Housing...... Aluminum

Trim.....Zinc Plated Steel, Brass

